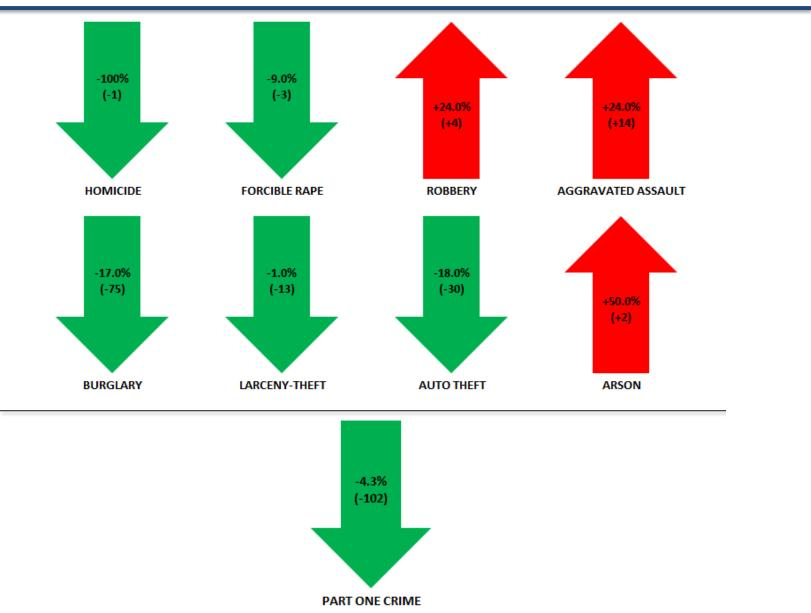


City Council Planning Session January 29, 2018

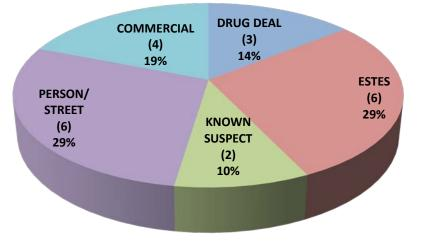
Jon T. Lewis CHIEF OF POLICE

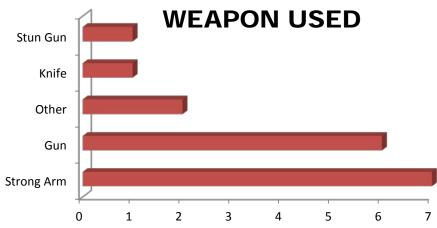


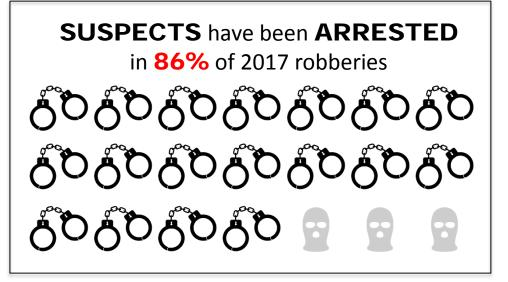
UNIFORM CRIME REPORTING



ROBBERY







In California, an Estes Robbery is a robbery that occurs when a shoplifter tries to take merchandise from a store and is confronted by store security and the shoplifter attempts to push past the security guard or in any way uses force or fear to avoid arrest.



AGGRAVATED ASSAULT

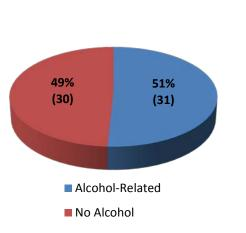
SUMMARY

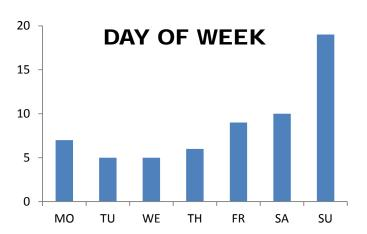
Majority committed by STRANGERS with their HANDS/FISTS/FEET

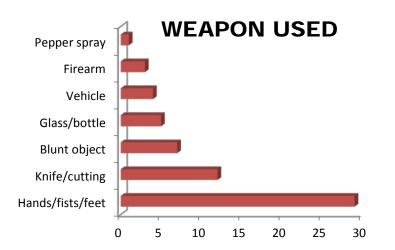
44% occurred between 2300 to 0259

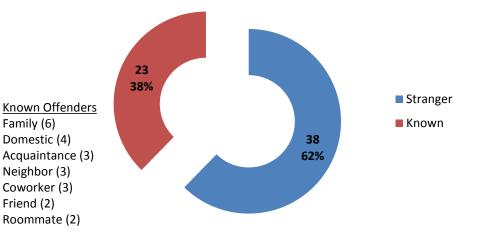
OVER HALF occurred in AREA 1 and 36% in RD15 alone. 82% of assaults in RD15 were ALCOHOL-RELATED.

ONE-THIRD of all assaults occurred in a BAR OR NIGHTCLUB











PROPERTY CRIME

Property Crime	2012	2013	2014	2015	2016	2017		% Change	Raw	#
Residential Burglary	242	269	226	206	210	202		-3.8%		-8
Garage Burglary	105	86	53	100	110	76	$\sim \sim \sim \sim$	-30.9%		-34
Commercial Burglary	104	104	87	95	122	90	\leftarrow	-26.2%		-32
Theft/Larceny	966	1010	839	910	858	900	-	+4.9%	+42	
Burg/Theft from Auto	665	616	615	728	781	740		-5.2%		-41
Burg/Theft from Boat	13	15	22	39	36	23		-36.1%		-13
Auto Theft	118	123	122	146	166	148		-10.8%		-18
Arson	6	11	7	4	4	6		+50.0%	+2	
Total Property Crime	2219	2234	1971	2228	2287	2185		-4.5%		-102
								2017 vs 2016		
Theft Breakdown	2012	2013	2014	2015	2016	2017		% Change	Raw	#
Bike Theft	251	177	140	181	177	173	~	-2.3%		-4
Mail Theft	31	57	53	111	126	131		+4.0%	+5	
Shoplift	138	127	118	154	141	180		+27.7%	+39	
Grand Theft	221	243	212	190	173	165		-4.6%		-8
Petty Theft	325	406	316	274	241	251		+4.1%	+10	
Total Theft	966	1010	839	910	858	900		+4.9%	+42	

10-YEAR LOW IN RESIDENTIAL BURGLARY



2017 TRENDS

NEWPORT BEACH ONGOING TRENDS

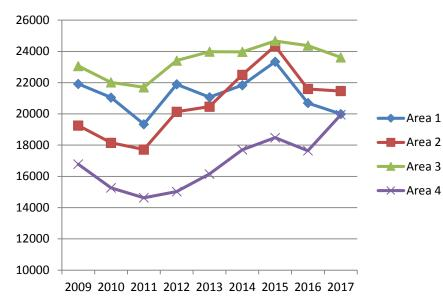
SURFER BURGS UNATTENDED PROPERTY ON BEACH

SOUTHERN CA TRENDS ALCOHOL THEFTS COMMERCIAL BURGLARIES CELL PHONE STORE ROBBERIES

NATIONWIDE TRENDS ORGANIZED CREWS MAIL & PACKAGE THEFT PICK-POCKET TEAMS IN RESTAURANTS AND GROCERY STORES

2018 – A LOOK AHEAD

CAD EVENTS











TRAFFIC SAFETY

Fatal Collision #1 – 2/20/2017 1843 hours Westcliff Dr & Rutland Rd 16 year old driver with passenger 41 year old bicyclist (no helmet) PCF: Unsafe turn by bicyclist

Fatal Collision #2 – 4/26/2017 1944 hours Balboa Blvd & 31st St 77 year old driver with passenger 66 year old bicyclist (with helmet) PCF: Bicyclist failed to stop at stop sign

Fatal Collision #3 – 7/15/2017 0119 hours Newport Blvd & Industrial 25 year old drunk driver – Hit & Run 41 year old bicyclist (no helmet) PCF: DUI driver

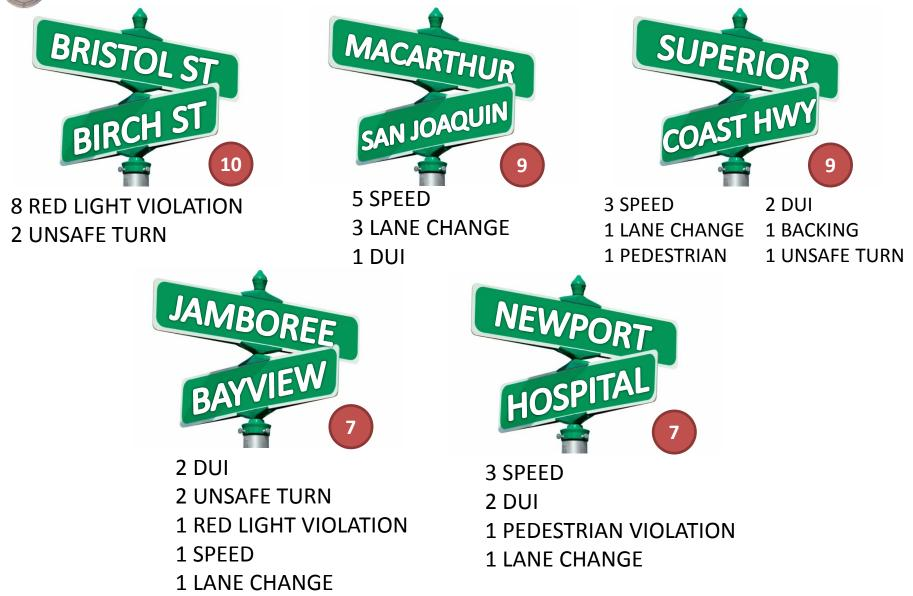
Fatal Collision #4 – 7/25/2017 2049 hours Pacific View & San Miguel 50 year old drunk driver (no seatbelt) PCF: DUI driver, unsafe speed, collision with light pole







TOP COLLISION LOCATIONS





NEWPORT BEACH POLICE

QUESTIONS?