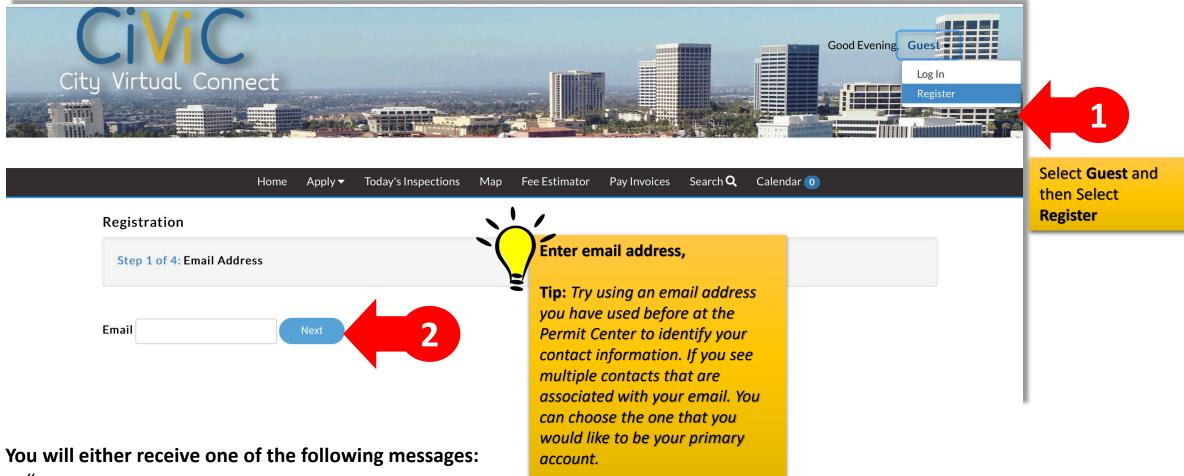
REGISTRATION – EMAIL ADDRESS

STEP 1

Register for a CiViC Account

https://www.newportbeachca.gov/civic



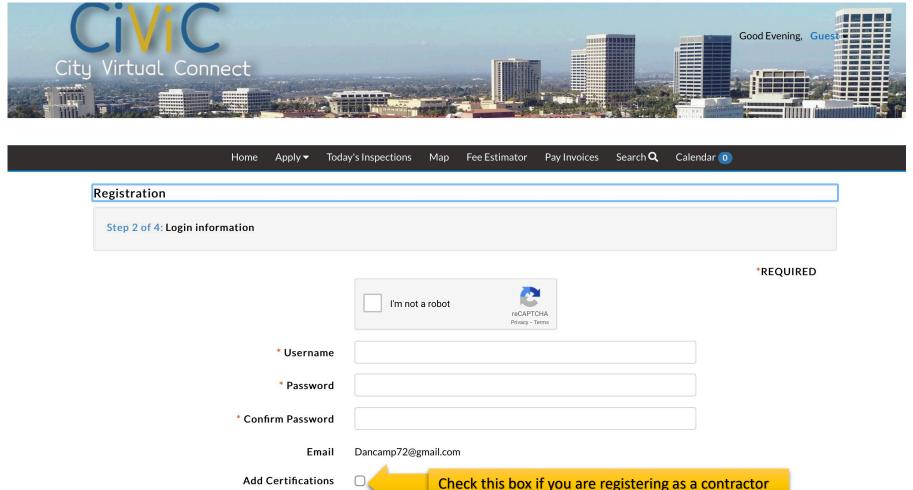
- 1. "Please check your e-mail. The confirm email link in the body of the e-mail must be clicked to move to the next step of the registration process."
- 2. "This email address is in use.

 Forgot your password? Reset it" This means there is CiViC account already in use with this email. At this point you can reset your password.

LOGIN INFORMATION

STEP 2

Register for a CiViC Account



PERSONAL ACCOUNT INFO

STEP 3

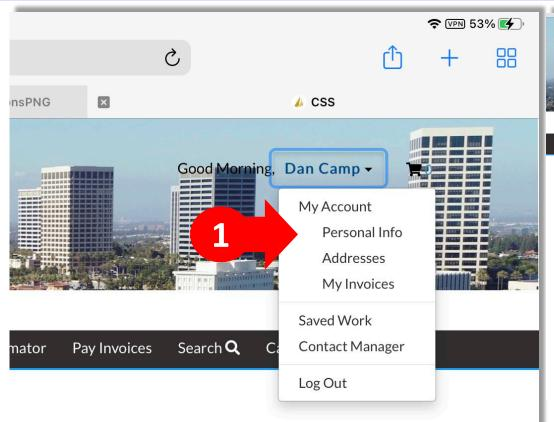
Register for a CiViC Account

		АΑ	css.newportbeachca.gov 🗎	2	⊕ ↑	+	88
×	Registration			W Freddie Mercury - Wikipedia	à		
	Hoi	me Apply ▼ Today	's Inspections Map Fee Estimator Pay Invoice	s Search Q Calendar 0			
	Registration						
	Step 4 of 5: Personal Info						
					*REQUIRED		
		* First Name	First Name is required.				
		Middle Name					
		* Last Name	Last Name is required.				
		Company					
	* Co	ontact Preference	-Select Contact Preference	◊			
	Additional Contact Informat	* Email Address	Dancamp72@gmail.com				
	Additional Contact Informat	* Business Phone					
		* Home Phone					
		* Mobile Phone					
			Back Next				

MY ACCOUNT INFO

STEP 4

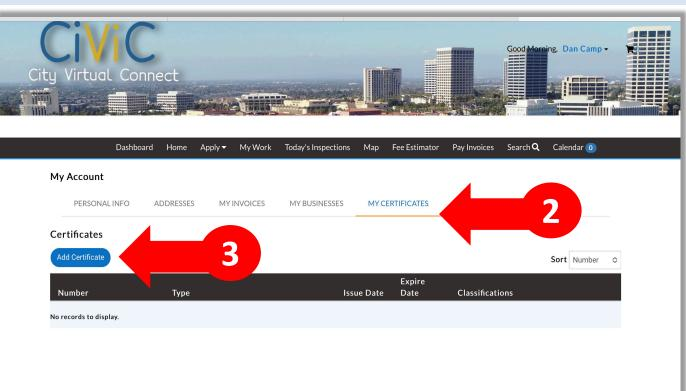
Register for a CiViC Account



City Virtual Connect

port Beach City Virtual Connect.

ional services. The CiViC platform will position the City



CERTIFICATIONS

STEP 3

Register for a CiViC Account

