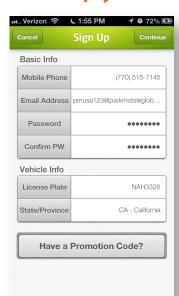
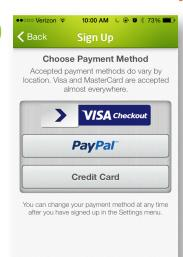


Registration is Quick and Easy!

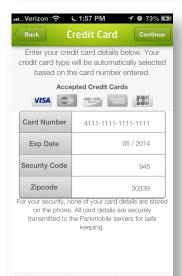
Set up your Parkmobile Account in Just a Few Simple Steps:



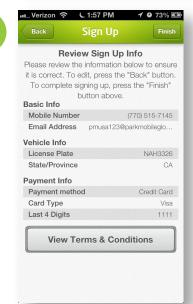
Once you have downloaded the app, you will be asked for basic & vehicle information during registration.



Next, you will be asked to choose a payment method. Note that not all payment methods are accepted in all areas.



If you do not wish to use PayPal or Visa Checkout, or if PayPal is not offered in your area, you will need to enter your credit card details



After entering all of your info, you may review your information & the Parkmobile T&C's. If everything looks correct, choose "Finish."

The Parkmobile app is offered on all operating devices, & convenient app features include:

- Find My Car •15-min. Expiration Alerts
 - Remote Parking Extensions
 - Save Favorite & Recently Used Zones



Find My Car



Parking Alerts



Remote Parking Extensions